




Proudly Serving exas Since 193



Our Services:

- **Foundation Repair**
- **Basement Wall Repair**
- **Concrete Lifting & Repair**
- **Exterior Water Management**
- **Underslab Plumbing**
- **LumberKote®**
- **Commercial Services**

Start Living Better!


Our goal is to be the absolute best home service provider that ever steps foot in your home.

- **Payment Plans** as Low as \$125/mo
- **Industry-Leading** Warranty Options
- **Over 88 Years** of **Experience**
- **Certified Structural** Technicians
- **Patented Cable Lock ST Plus System**

QR

Note: No

5902 W 34th Street, Houston, TX 77092







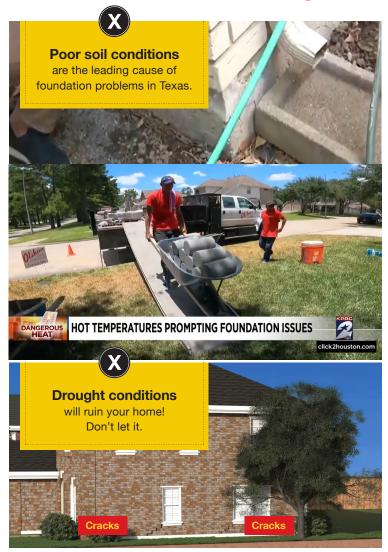
As seen on:





Olshan Foundation Watering System

24/7 Defense Against Drought Related Foundation Damage



Protect Your Foundation.



5 Easy Steps:



a trench. We dig a trench around your foundation, a few inches away from the exterior walls and up to 18 inches deep underground.



2. Deep Hydration.
A dripline is installed inside the trench with moisture emitters. Moisture emmiters are spaced every 12 inches to help maintain consistent moisture levels.



3. Take Control.
East-to-access
controller is installed inside
an access box allowing you
to maintain your watering
plan effectively throughout
the seasons.



4. Hidden. Your underground system will be covered and filled with dirt allowing you to keep your lawn looking beautiful.



5. Maintain. Take the guesswork out of watering your foundation. Scheduled, consistent drip-watering allows you to conserve water and also helps prevent over-watering.



Outdoor Root Barrier.
Root barriers help maintain a healthy soil moisture balance while also protecting against harmful roots





*Available annual check-up keeps your system running smooth.